# Electrolux PROFESSIONAL

### Handling System for Pot & Pans Pre-wash/Unloading Table with Deep Left Basin, 1400mm



ITEM #	
MODEL #	
NAME #	
<u>SIS #</u>	_
AIA #	

#### **Main Features**

- Supplied knocked-down and easy to assemble.
- Pre-wash tables equipped with splash guard, sink with deep basin and removable stainless steel strainer basket.
- deep basin and removable stainless steel strainer basket.Equipped with plain and grid under shelves, a pre-wash spray unit and a shut off valve.

#### Construction


- 304 AISI stainless steel construction throughout.
- To be secured to the dishwasher and fitted with one pair of legs at the other end.
- All surfaces smooth with polished finish.
- Stainless steel square 40x40mm tubular legs.
- Deep anti-drip profiles completely folded with lower edge for safe and easy cleaning.

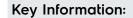
## **Optional Accessories**

- Grid undershelf for Pot and PNC 865366 Pan Washer table, 900 mm
- Floor fastening kit for 2 square PNC 865386 □ legs
- Undershelf for Pot and Pan PNC 865388 🖵 Washer table, 1400 mm
- Single plastic drain syphon 2 PNC 895313 " for Sinks

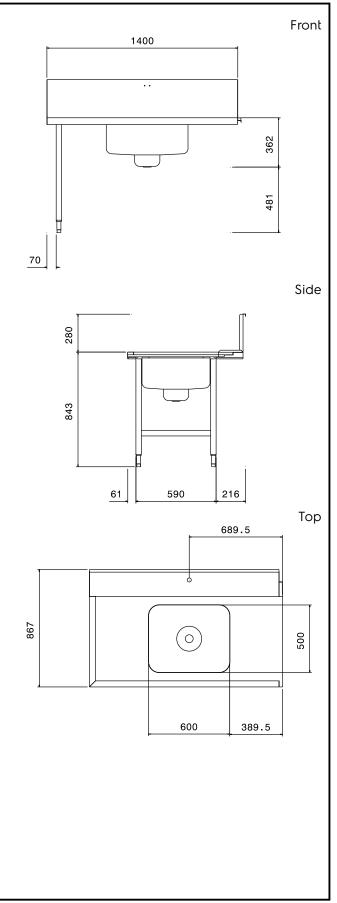
#### APPROVAL:







External dimensions, Width:865362 (BHPPTB14L)1400 mmExternal dimensions, Depth:867 mmExternal dimensions, Height:1123 mmNet weight:ISO 9001; ISO 14001 kgFeeding direction: from Left to Right



Handling System for Pot & Pans Pre-wash/Unloading Table with Deep Left Basin, 1400mm

The company reserves the right to make modifications to the products without prior notice. All information correct at time of printing.